INDEPENDENCE GROUP NL

Tropicana – Value Enhancement Update

15 December 2016





Cautionary statements & disclaimer



- This presentation has been prepared by Independence Group NL ("IGO") (ABN 46 092 786 304). It should not be considered as an offer or invitation to subscribe for or purchase any securities in IGO or as an inducement to make an offer or invitation with respect to those securities in any jurisdiction.
- Information used for the generation of this presentation is sourced from AngloGold Ashanti Australia ("AGAA"). In preparing this presentation IGO has assumed this information to be factually correct.
- This presentation contains general summary information about IGO. The information, opinions or conclusions expressed in the course of this presentation should be read in conjunction with IGO's other periodic and continuous disclosure announcements lodged with the ASX, which are available on the IGO website. No representation or warranty, express or implied, is made in relation to the fairness, accuracy or completeness of the information, opinions and conclusions expressed in this presentation.
- This presentation includes forward looking information regarding future events, conditions, circumstances and the future financial performance of IGO. Often, but not always, forward looking statements can be identified by the use of forward looking words such as "may", "will", "expect", "intend", "plan", "estimate", "anticipate", "continue" and "guidance", or other similar words and may include statements regarding plans, strategies and objectives of management, anticipated production or construction commencement dates and expected costs or production outputs. Such forecasts, projections and information are not a guarantee of future performance and involve unknown risks and uncertainties, many of which are beyond IGO's control, which may cause actual results and developments to differ materially from those expressed or implied. Further details of these risks are set out below. All references to future production and production guidance made in relation to IGO are subject to the completion of all necessary feasibility studies, permit applications and approvals, construction, financing arrangements and access to the necessary infrastructure. Where such a reference is made, it should be read subject to this paragraph and in conjunction with further information about the Mineral Resources and Ore Reserves, as well as any Competent Persons' Statements included in periodic and continuous disclosure announcements lodged with the ASX. Forward looking statements in this presentation only apply at the date of issue. Subject to any continuing obligations under applicable law or any relevant stock exchange listing rules, in providing this information IGO does not undertake any obligation to publically update or revise any of the forward looking statements or to advise of any change in events, conditions or circumstances on which any such statement is based.
- There are a number of risks specific to IGO and of a general nature which may affect the future operating and financial performance of IGO and the value of an investment in IGO including and not limited to economic conditions, stock market fluctuations, commodity demand and price movements, access to infrastructure, timing of environmental approvals, regulatory risks, operational risks, reliance on key personnel, reserve and resource estimations, native title and title risks, foreign currency fluctuations and mining development, construction and commissioning risk. The production guidance in this presentation is subject to risks specific to IGO and of a general nature which may affect the future operating and financial performance of IGO.
- Any references to IGO Mineral Resource and Ore Reserve estimates, except the Nova Ore Reserve should be read in conjunction with IGO's 2016 Mineral Resource and Ore Reserve announcement dated 14 October 2016 and Tropicana Value Enhancement Update dated 15 December 2016 that have been lodged with the ASX, which are available on the IGO website.
- All currency amounts in **Australian Dollars** unless otherwise noted.
- Cash Costs are reported inclusive of Royalties and after by-product credits on per unit of payable metal basis, unless otherwise stated
- IGO reports All-in Sustaining Costs (AISC) per ounce of gold for its 30% interest in the Tropicana Gold Mine using the World Gold Council guidelines for AISC. The World Gold Council guidelines publication was released via press release on 27th June 2013 and is available from the World Gold Council's website.

Key Highlights





Optimising and Maximising Tropicana Gold Mine

Optimising Tropicana Life of Mine (Long Island Study)

- □ Ore Reserve increased by 1.4Moz, or 58% over past 6 months, net of depletion, to 3.8Moz of contained gold
- Over 500koz added to the Mineral Resource over past 6 months, net of depletion, to 8.0Moz of contained gold
- Potential 7 year extension to LoM
- ☐ Further Ore Reserve growth with Boston Shaker and Havana South

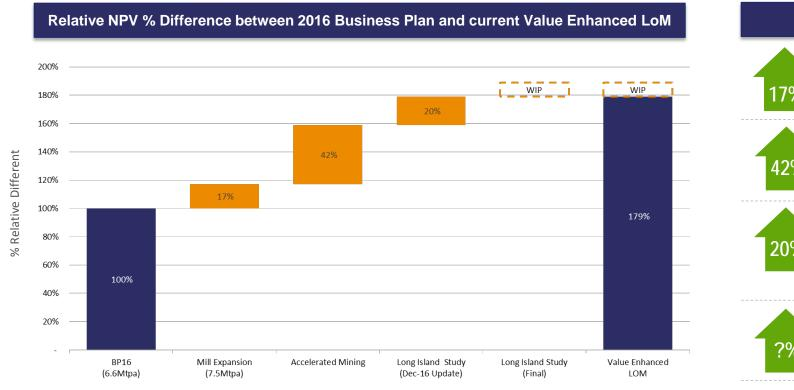
Current Operational Value Enhancement

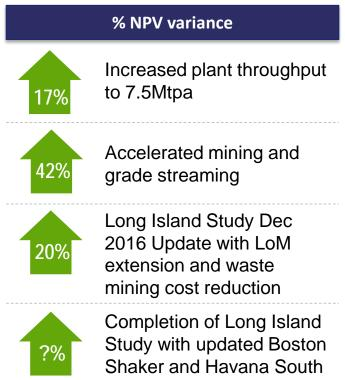
- Successful completion of plant expansion to 7.5Mtpa with plan to reach 7.7 - 7.9Mtpa over next 12 months
- Resumption of accelerated mining and grade streaming

Value Enhancement







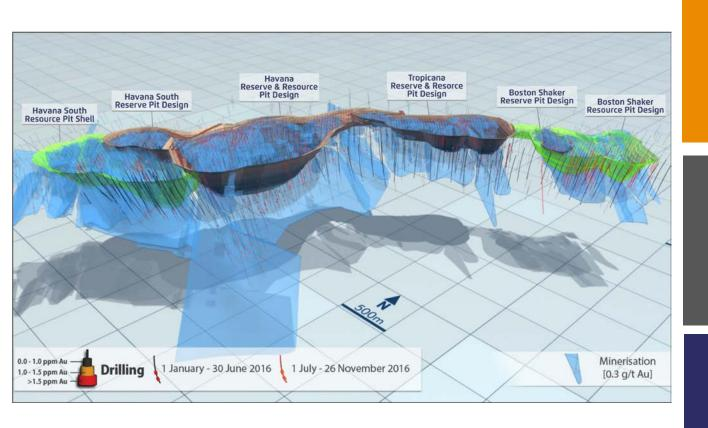


Unlocking an additional 79% value on a like for like basis

Exploration

Framework and Resource Extension Drilling





160,000m of drilling completed as part of Long Island Study

~40,000m at Boston Shaker and Havana South still to be captured in resource model updates

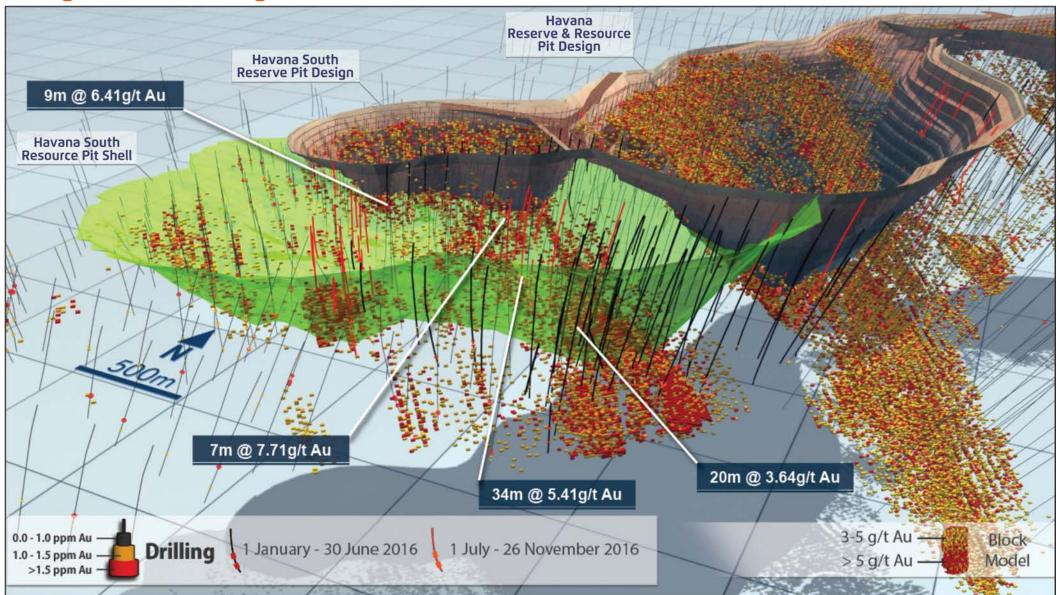
Significant results continued to be returned from Havana South and Boston Shaker

Exploration





Significant Drilling Results Havana South



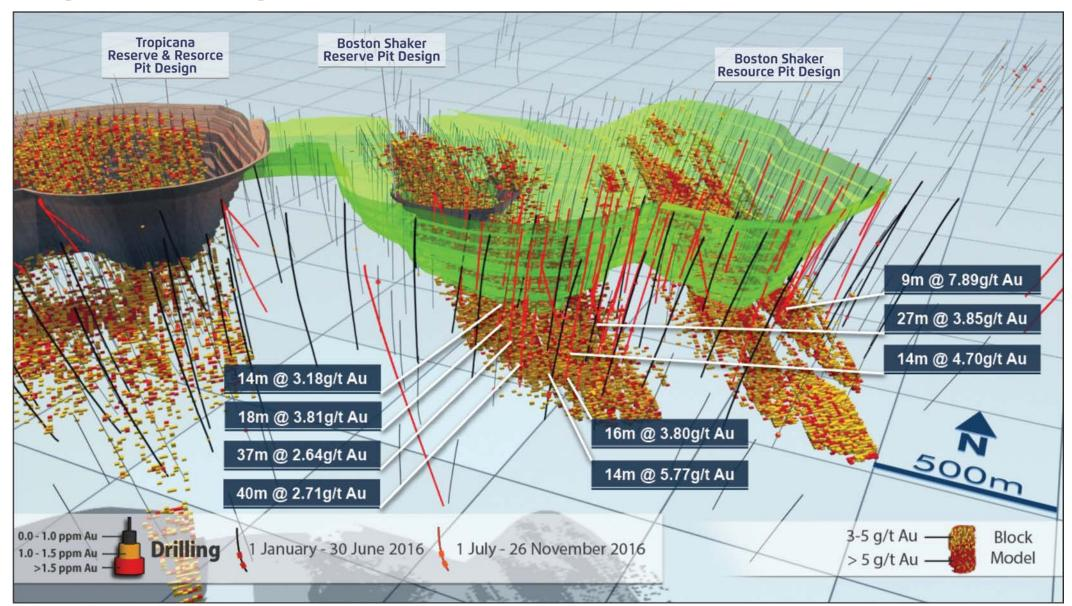
¹⁾ Refer to ASX Release dated 15 December 2016 – Tropicana Value Enhancement Update

Exploration





Significant Drilling Results Boston Shaker



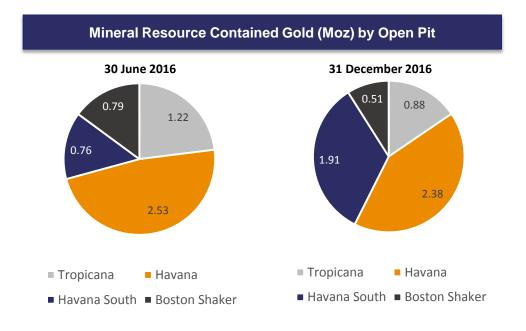
⁾ Refer to ASX Release dated 15 December 2016 - Tropicana Value Enhancement Update

Mineral Resource





Tropicana Gold Mine 100% basis (IGO 30%) 31 December 2016 Mineral Resource (and 30 June 2016 comparison)								
	Min	eral Resources - 30) June 2016	Mineral Resources - 31 December 2016				
	Tonnes	Au Grade	Contained Gold	Tonnes	Au Grade	Contained Gold		
	(Mt)	(g/t)	(Moz)	(Mt)	(g/t)	(Moz)		
Open Pit	93.7	1.76	5.30	112.3	1.57	5.68		
Underground	17.6	3.20	1.81	18.6	3.23	1.94		
Stockpiles	13.6	0.85	0.37	17.2	0.73	0.40		
GRAND TOTAL	124.8	1.86	7.48	148.1	1.68	8.02		



8Moz of contained gold in Mineral Resource

500koz of gold added, net of depletion, over the past 6 months

1.1MOZ of Open Pit Resource addition to Havana South

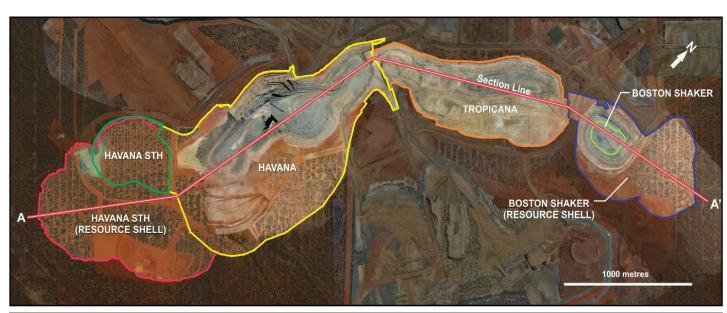
¹⁾ See Appendix for details on the Mineral Resource Statement

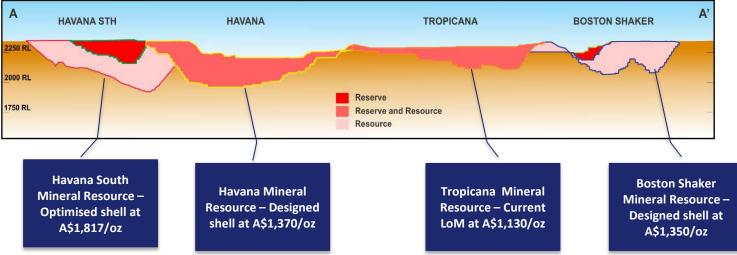
²⁾ Mineral Resources and Ore Reserves are reported on a 100% basis (IGO 30%)

Mineral Resource









- Mineral Resource extremely robust
- Mineral Resources at Havana, Tropicana and Boston Shaker constrained to pit designs at Reserve gold price
- Based on the Long Island mining strategy with in-pit dumping of waste
- Havana South contained in Optimised shell at Resource gold price

Ore Reserve

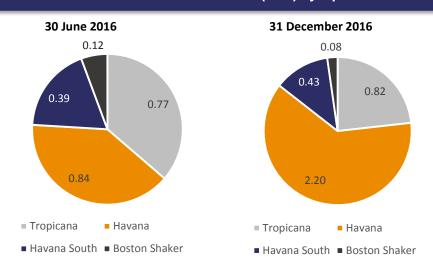




Tropicana Gold Mine 100% basis (IGO 30%) 31 December 2016 Ore Reserve (and 30 June 2016 comparison)

		Ore Reserves - 30 June 2016			Ore Reserves - 31 December 2016		
		Tonnes	Au Grade	Contained Gold	Tonnes	Grade	Contained Gold
	Classification	(Mt)	(g/t)	(Moz)	(Mt)	(g/t)	(Moz)
Open Pit	Proven	7.6	2.33	0.57	6.5	2.26	0.47
	Probable	24.2	2.01	1.56	44.4	2.14	3.05
	Sub-Total	31.8	2.07	2.12	50.91	2.15	3.53
Stockpiles	Proved	9.2	0.98	0.29	1.19	0.92	0.27
GRAND TOTAL		41.0	1.83	2.41	60.1	1.97	3.80

Ore Reserve Contained Gold (Moz) by Open Pit



3.8Moz of contained gold in Ore Reserve

58% increase from June 2016

1.4Moz of additional contained gold, net of depletion in six months

¹⁾ See Appendix for details on the Ore Reserve Statement

Mineral Resources and Ore Reserves are reported on an 100% basis (IGO 30%)

Resource to Reserve Conversion

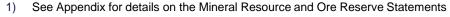




Open Pit Resource and Reserve Comparison							
Open Pit	Mineral Resource (Moz)	Ore Reserve (Moz)					
Tropicana	0.88	0.82					
Havana	2.38	2.20					
Havana South	1.91	0.43					
Boston Shaker	0.51	0.08					
Total	5.68	3.52					

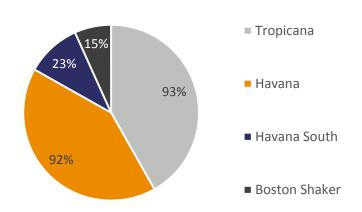
62% Open Pit Resource to Reserve conversion

17% improvement in the conversion rate over the past 6 months



²⁾ Mineral Resources and Ore Reserves are reported on a 100% basis (IGO 30%)

Open Pit Resource to Reserve Conversion

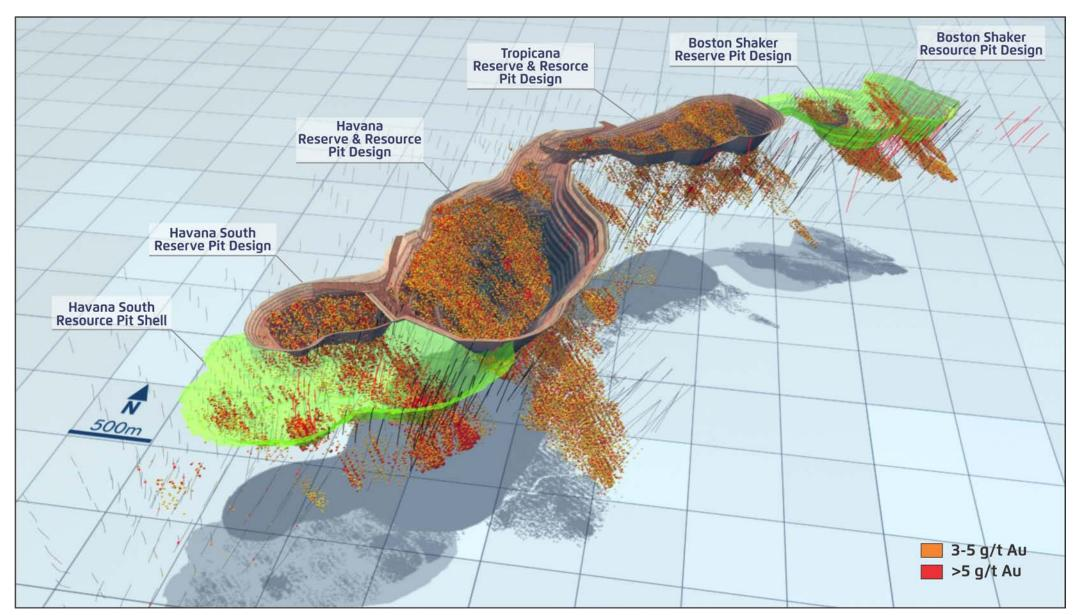


- Significant improvement in the Resource to Reserve conversion as a result of Long Island Study
- The study to date has focused on Tropicana and Havana
- Further work will include the potential resource additions of Havana South and Boston Shaker

Long Island Mining



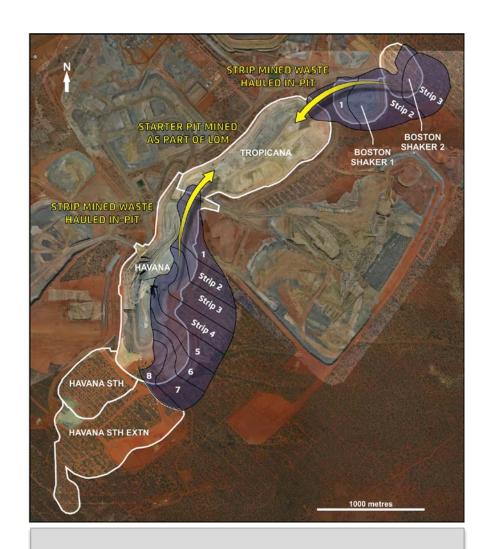




Long Island Mining







Current strategy is to use the LoM Tropicana pit as a starter pit, or void, which will be backfilled with material from Boston Shaker to the north and Hayana to the south Long Island Study based on strip mining strategy designed to significantly reduce waste mining costs:

- Short, horizontal hauls to backfill void, instead of conventional longer hauls out of the pits to remote, elevated waste dumps
- Modification of the mining strategy possible given tabular geometry and strike extent

Tropicana LoM pit identified for use as the starter pit

25-30% potential reduction in unit mining costs per tonne with introduction of Long Island mining strategy

Mining Fleet and Grade Streaming







Caterpillar 6060 Hydraulic Shovel at Tropicana

Optimisation of Mining Fleet

Caterpillar 6060, 600 tonne class hydraulic shovel operational at Tropicana as of November 2016

Reduced waste mining costs and increased mining rates to approximately 80Mtpa

Recommencement of Grade Streaming

~30% increase in planned processed head-grade from 1.8g/t to 2.3g/t for 2017-2019¹

Processing Plant







- Successful completion of the processing plant expansion to 7.5Mtpa achieved in the December 2016 quarter
- Further plant improvement planned for CY17 designed to increase throughput by additional 200 - 400ktpa beyond current 7.5Mtpa rate via
 - Crushing and milling throughput optimisation
 - Recovery enhancements
- Total CY17 improvement capital is estimated at \$6.9M (100% basis)

29% increase in throughput from as built nameplate capacity

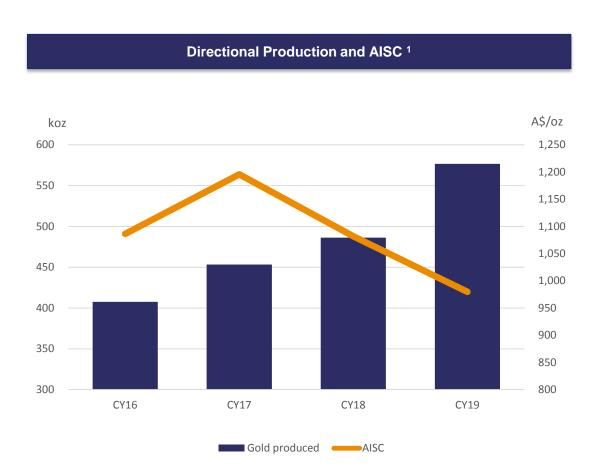
7.5Mtpa expansion successfully completed

200 - 400ktpa additional throughput targeted in CY17

Guidance and Direction







FY17 Guidance (IGO 30%):

- Capitalised Waste Stripping increased from \$29M to \$36M to revised forecast of \$37M to \$43M due to accelerated mining rates and grade streaming
- Improvement Capital increase from \$2M to \$3M to a revised forecast of \$7M to \$8M to deliver an additional 200 - 400ktpa plant throughput by end of CY17
- No change in AISC although likely to be at the higher end of FY17 guidance of \$1,150/oz to \$1,250/oz

¹⁾ Directional production and AISC from Tropicana are indicative only and subject to change with finalisation of the Long Island Study during 2017. The only guidance provided is for FY17

Timetable of Events



Long Island

Q3-Q4 CY16

- Resource model update,
- Mineral Resource and Ore Reserve Update

optimization and scheduling

 Long Island LoM captured for Havana and Tropicana

Q3 CY17

• Joint Venture business gating decisions with Long Island captured in the Tropicana Business Plan

CY19

• Initial Long Island cutback to commence in CY19 when the Tropicana pit has been mined to full depth

Long Island Study Status Update

Long Island Study **Finalisation**

Business planning and gating

Operational Readiness

Long Island Commences

Q1-Q2 CY17

- Resource model update with completion of Long Island drilling (CY16)
- Mineral Resource and Ore Reserve Update
- Long Island LoM captured for Havana South, Havana, Tropicana and Boston Shaker

CY18

• Operational readiness phase for Long Island mining

Concluding comments

Tropicana – Value Enhancement





Future Catalysts

- Potential for additional Resource and Reserve growth (mid CY17)
- Plant expansion up to 7.9Mtpa (end CY17)
- Completion of Long Island Study (mid-CY17)

58% increase in the Ore Reserve from June 2016

8 Moz Mineral Resource – largest in the history of Tropicana

59% increase in Tropicana NPV by implementing accelerated mining and plant expansion (7.5Mpta)



APPENDIX

Mineral Resource





Tropicana Gold Mine 100% basis (IGO 30%) 31 December 2016 Mineral Resource (and 30 June 2016 comparison)

		Mineral Resources - 30 June 2016			Mineral Resources - 31 December 2016			
		Tonnes	Au Grade	Contained Gold	Tonnes	Au Grade	Contained Gold	
	Classification	(Mt)	(g/t)	(Moz)	(Mt)	(g/t)	(Moz)	
Open Pit	Measured	10.9	1.91	0.67	8.8	1.90	0.54	
	Indicated	78.3	1.71	4.32	81.1	1.61	4.19	
	Inferred	4.4	2.23	0.32	22.3	1.32	0.94	
	Sub-Total	93.7	1.76	5.30	112.3	1.57	5.68	
Underground	Measured	-	-	-	-	-	-	
	Indicated	5.4	3.36	0.59	6.8	3.38	0.73	
	Inferred	12.1	3.13	1.22	11.9	3.15	1.20	
	Sub-Total	17.6	3.20	1.81	18.6	3.23	1.94	
Stockpiles	Measured	13.6	0.85	0.37	17.2	0.73	0.40	
Total Tropicana	Measured	24.5	1.32	1.04	26.1	1.13	0.94	
	Indicated	83.8	1.82	4.9	87.9	1.74	4.93	
	Inferred	16.6	2.89	1.54	34.2	1.95	2.15	
GRAND FOTAL		124.8	1.86	7.48	148.1	1.68	8.02	

Notes:

- 1. The Open Pit Mineral Resource is reported above a marginal (break-even) cut-off grade of 0.3g/t Au cut-off for oxide, and a 0.4g/t Au cut-off for transitional and fresh material. Cut-off grades for Mineral Resources have been based on an A\$1,817/oz (US\$1,400/oz) gold price.
- 2. The Open Pit Mineral Resource is reported within a combination of pit designs and optimisation shells, reflecting the current Long Island mining strategy including; a) Havana South is reported within a A\$1,817/oz (US\$1,400/oz) gold price optimised pit shell, at Long Island study costs; b) Havana is reported within a pit design, based on Long Island Study costs at an A\$1,370/oz (US\$1,055/oz) gold price optimised shell; c) Tropicana is reported within the current life of mine design, and; d) Boston Shaker is reported within a preliminary design based on an A\$1,350 (US\$1,040/oz) gold price and Long Island Study costs.
- 3. The Underground Mineral Resource is reported outside the Open Pit design and optimisation shells and is based on underground mineable shapes at a cut-off grade of 2.0g/t Au based on a A\$1,817/oz (US\$1,400/oz) gold price.
- 4. All figures are rounded to reflect appropriate levels of confidence. Apparent differences may occur due to rounding.
- 5. Mineral Resources are inclusive of Ore Reserves.
- 6. All Mineral Resources are compiled in accordance with the 2012 JORC Code.
- 7. Refer to ASX Release dated 15 December 2016 Tropicana Value Enhancement Update.

Ore Reserve





Tropicana Gold Mine 100% basis (IGO 30%) 31 December 2016 Ore Reserve (and 30 June 2016 comparison)

		Ore R	eserves - 30 Jui	ne 2016	Ore Reserves - 31 December 2016		
		Tonnes	Au Grade	Contained Gold	Tonnes	Grade	Contained Gold
	Classification	(Mt)	(g/t)	(Moz)	(Mt)	(g/t)	(Moz)
Open Pit	Proven	7.6	2.33	0.57	6.5	2.26	0.47
	Probable	24.2	2.01	1.56	44.4	2.14	3.05
	Sub-Total	31.8	2.07	2.12	50.9	2.15	3.53
Stockpiles	Proved	9.2	0.98	0.29	1.2	0.92	0.27
GRAND TOTAL		41.0	1.83	2.41	60.1	1.97	3.80

Notes:

- 1. The Proven and Probable Ore Reserve are reported above economic break-even gold cut-off grades for each material type at a gold price of A\$1,500/oz (US\$1,100/oz).
- 2. The Ore Reserve estimate is based on depletion through to the 31 December 2016, using the Resource model from August 2016.
- 3. The cut-off grades reported were 0.6g/t Au for oxide material and 0.7g/t Au for transitional and fresh.
- 4. The Open Pit Ore Reserves are reported within Pit Designs, reflecting the current mine plan and the Long Island Study, including; a) Havana South is reported within a design based on the current life of mine plan; b) Havana is reported within a design based on the Long Island Study; c) Tropicana is reported within a design based on the current life of mine, and; d) Boston Shaker is reported within a design based on the current life of mine.
- 5. All figures are rounded to reflect appropriate levels of confidence. Apparent differences may occur due to rounding.
- 6. Mineral Resources are inclusive of Ore Reserves.
- 7. All Mineral Resources are compiled in accordance with the 2012 JORC Code.
- 8. Refer to ASX Release dated 15 December 2016 Tropicana Value Enhancement Update.